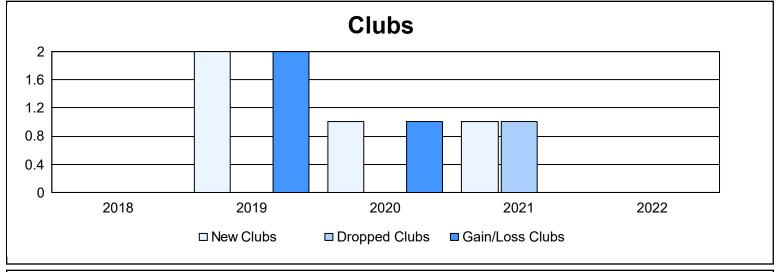
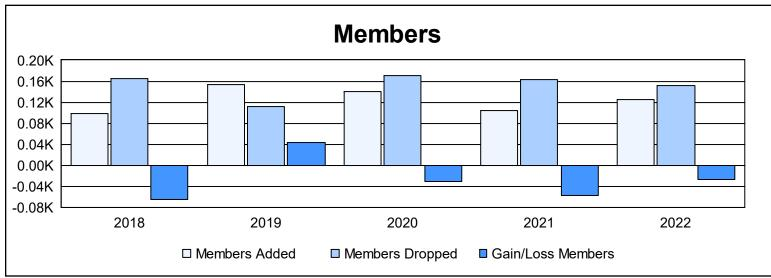
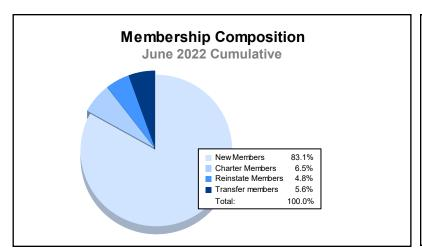
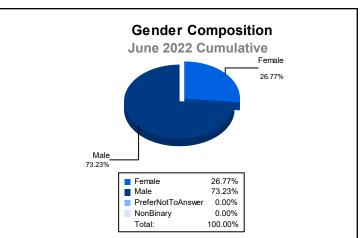
District 108TA3 As of June 2022 Cumulative

Year	New Clubs	Dropped Clubs	Gain/ Loss Clubs	New Members	Charter Members	Reinstate Members	Transfer Members	Total Member Added	Total Members Dropped	Gain/ Loss Members
2017-2018	0	0	0	90	0	5	4	99	164	-65
2018-2019	2	0	2	81	54	7	12	154	111	43
2019-2020	1	0	1	76	25	30	9	140	170	-30
2020-2021	1	1	0	60	27	4	13	104	162	-58
2021-2022	0	0	0	103	8	6	7	124	152	-28
Average	1	0	1	82	23	10	9	124	152	-28









MBR0065 Page 2 of 2 10/11/2022 7:46:40AM